





MOBILE COAT RAIL

GW1

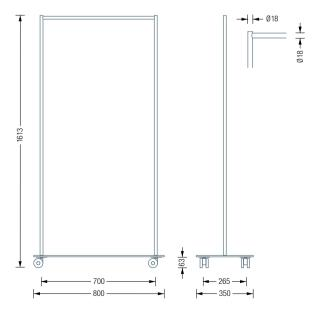
Cloakroom trolley with rectangular base plate, width 80 cm, depth 35 cm. With four high-quality castors that can rotate around their own axis (two of which can be locked) and a smooth clothes rail Ø 18 mm. Bar elements: solid stainless steel, hand-ground to a silky matt finish. Base plate: steel, hard powder-coated with a light structure. The standard colour of the base plate is grey, RAL9007, other colours are available (see right), please specify when ordering.

Also available as:

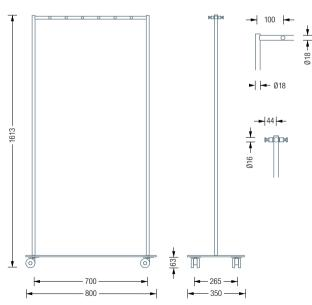
GW2 – Cloakroom trolley with hook bar Ø 18 mm, with twelve cloakroom hooks with a conical groove.


The base plate is available in the standard colour grey (RAL9007) and in other colours (please specify when ordering) White Grey RAL9007 RAL9010 **Orange** RAL1004 RAL2004 RAL3003 Blue Black Green RAL9011 RAL6018 RAL5011

GW1 with clothes rail:



GW2 with hook rail:






GW1K | KB2





The base plate is in the standard colour grey (RAL9007) and other colours available (please specify when ordering)



MOBILE COAT RAIL

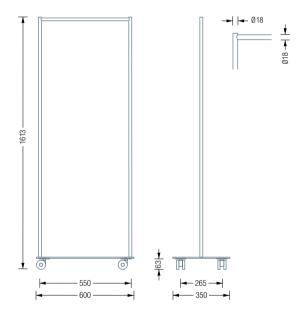
GW1K

Cloakroom trolley with rectangular base plate, width 60 cm, depth 35 cm. With four high-quality castors that can rotate around their own axis (two of which can be locked) and a smooth clothes rail Ø 18 mm. Rod elements: solid stainless steel, hand-ground to a silky matt finish. Base plate: steel, hard powder-coated with a light texture. The standard colour of the base plate is grey, RAL9007, other colours are available (see left), please specify when ordering.

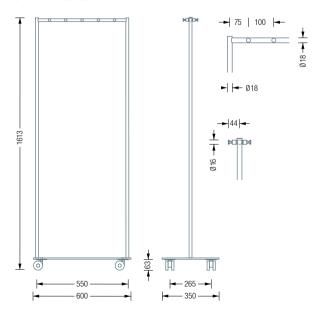
Also available as:

GW2K – Cloakroom trolley with hook bar \emptyset 18 mm, with ten coat hooks.

GW1K with clothes rail:



GW2K with hook bar:









MOBILE COAT RAIL

GWT1

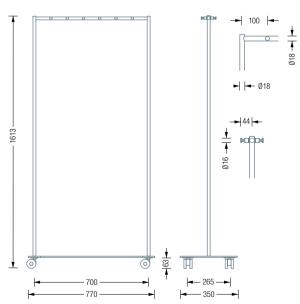
Cloakroom trolley with double-T base plate. With four high-quality castors that can rotate around their own axis (two of which can be locked) and a smooth clothes rail Ø 18 mm. Bar elements: solid stainless steel, hand-ground to a silky matt finish. Base plate: steel, hard powder-coated with a light texture. The standard colour of the base plate is grey, RAL9007, other colours are available (see right), please specify when ordering.

Also available as:

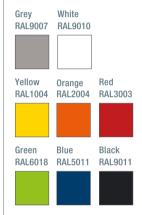
GW1T with clothes rail:


 $\mbox{GWT2}-\mbox{Cloakroom}$ trolley with hook bar 0 18 mm, with twelve cloakroom hooks with a conical groove.






Coat hangers see p. 89 The base plate is available in the standard colour gray (RAL9007) and in other colours (please specify when ordering)







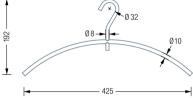








HANGER



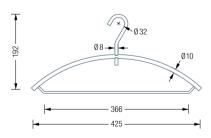


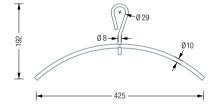
KB1

Coat hanger with a concealed 360° rotating mechanism and an elegant connection detail with no visible screw connection. Stainless steel, solid material Ø 10 mm, brushed.

Also available as:

KB1H – clothes and trouser hangers.



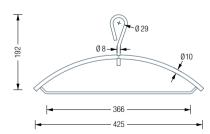


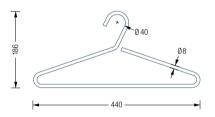
KB1G

Coat hanger for public areas with a closed eye (anti-theft). With a concealed 360° rotating mechanism and an elegant connection detail with no visible screw connection. Stainless steel, full material Ø10mm, brushed.

Also available as:

KB1HG – clothes and trouser hangers.





KB2

Coat and trouser hanger bent from one piece. Stainless steel, solid material Ø 8 mm, brushed.







CLOAKROOM SOLUTIONS LTD info@cloakroomsolutions.co.uk 020 3011 1014 cloakroomsolutions.co.uk