

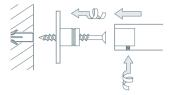
2 PHOS



Including mounting material for wall fixing

Custom dimensions available.

Installation with hat rosette R40H:



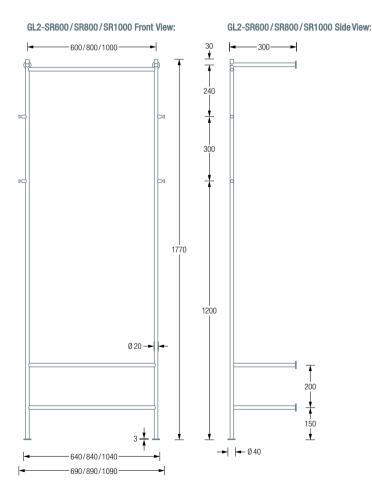
# **HALLWAY COAT RAIL** GL2-SR WITH INTEGRATED SHOE RACK

Hallway coat rials with integrated shoe rack, clothes rail and each two side coat hooks. With solid wall mounting. Solid stainless steel, hand-ground to a silky matt finish. Also available with an additional hat shelf made of glass or wood, see page 5 f.

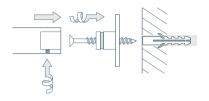
## **AVAILABLE PRODUCTS:**

GL2-SR600 GL2-SR800 Total width 69cm. Total width 89 cm. Total width 109 cm.

GL2-SR1000



Including mounting material for wall fixing Custom dimensions available. Installation with hat rosette R40H:

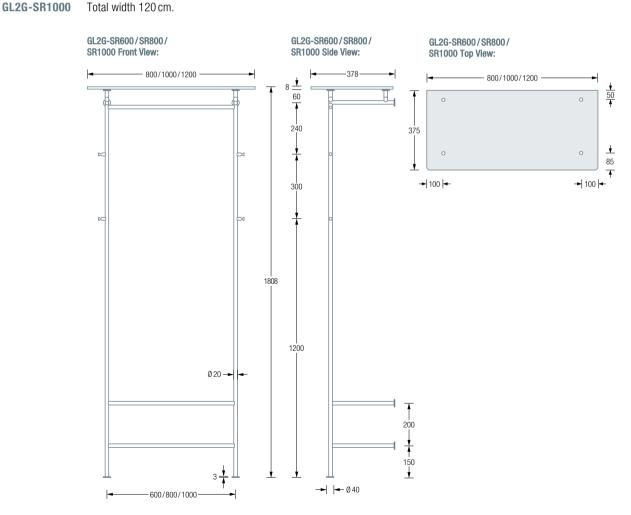


# HALLWAY COAT RAIL GL2G-SR WITH INTEGRATED SHOE RACK AND GLASS SHELF

Hallway coat rails with integrated shoe rack, clothes rail and two side coat hooks. With glass shelf made of 8 mm ESG (toughened safety glass, satin-finished underside), with rounded and polished edges. Including connection elements and four screws for flat screw connection. With solid wall mounting. Solid stainless steel, hand-ground to a silky matt finish.

#### **AVAILABLE PRODUCTS:**

GL2G-SR600 GL2G-SR800 Total width 80cm
Total width 100 cm
Total width 120 cm.



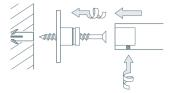
6 PHOS



Including mounting material for wall fixing.

Custom dimensions available:

Installation with hat rosette R40H:

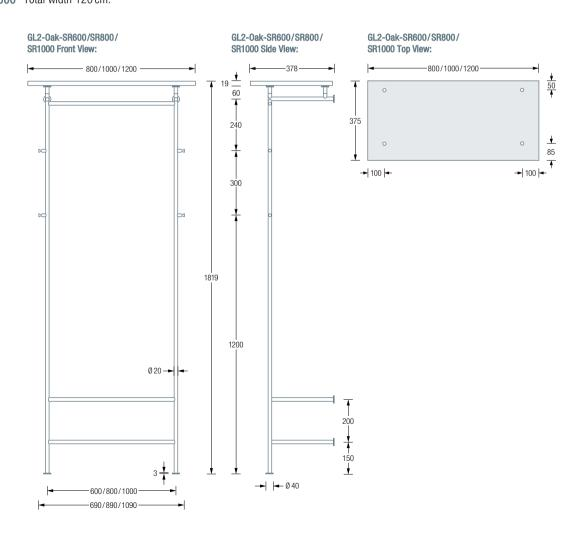


# HALLWAY COAT RAIL GL2-Oak-SR WITH INTEGRATED SHOE RACK AND OAK SHELF

Hallway coat rails with integrated shoe rack, clothes rail and two side coat hooks. With 19 mm solid natural oak shelf, oiled twice. Including connection elements and four screws for flat screw connection. With solid wall mounting. Solid stainless steel, hand-ground to a silky matt finish.

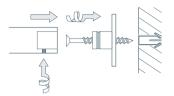
#### **AVAILABLE PRODUCT:**

GL2-Oak-SR800 Total width 80 cm.
GL2-Oak-SR800 Total width 100 cm.
GL2-Oak-SR1000 Total width 120 cm.





Including mounting material for wall fixing Custom dimensions available. Installation with hat rosette R40H:



## HALLWAY COAT RAIL GL2

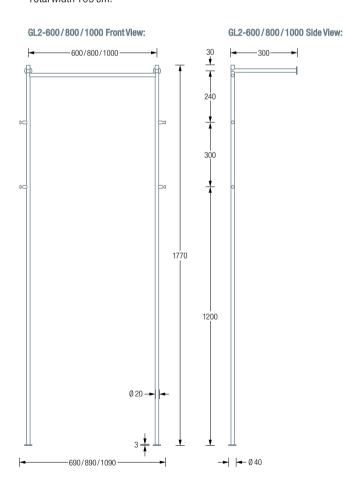
Hallway coat racks for wall and floor mounting with hat rosettes and Hilti fastening material\*. Two wardrobe elements, each with two side coat hooks, connected by a clothes rail. Solid stainless steel, hand-ground to a silky matt finish. Also available with an additional hat shelf made of glass or wood, see page 11 f.

## **AVAILABLE PRODUCTS:**

 GL2-600
 Total width 69 cm.

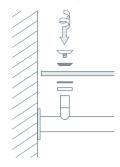
 GL2-800
 Total width 89 cm.

 GL2-1000
 Total width 109 cm.





## Assembly with glass shelf:



# HALLWAY COAT RAIL GL2G WITH GLASS SHELF

Hallway coat racks for wall and floor mounting with hat rosettes and Hilti fastening material\*. Two wardrobe elements, each with two side coat hooks, connected by a clothes rail. With glass shelf made of 8 mm ESG (toughened safety glass, satin-finished underside), with rounded and polished edges. Including connection elements and four screws for flat screw connection. Solid stainless steel, hand-ground to a silky matt finish.

GL2G-600/800/1000 Side View:

#### **AVAILABLE PRODUCTS:**

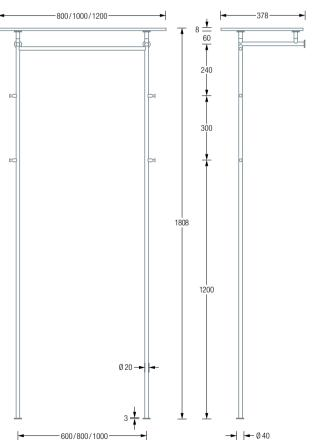
GL2G-600 GL2G-800

Total width 80 cm.

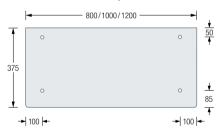
Total width 100 cm.

GL2G-1000 Total width 120 cm.

GL2G-600/800/1000 Front View:

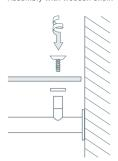


#### GL2G-600/800/1000 Top View:





Assembly with wooden shelf:

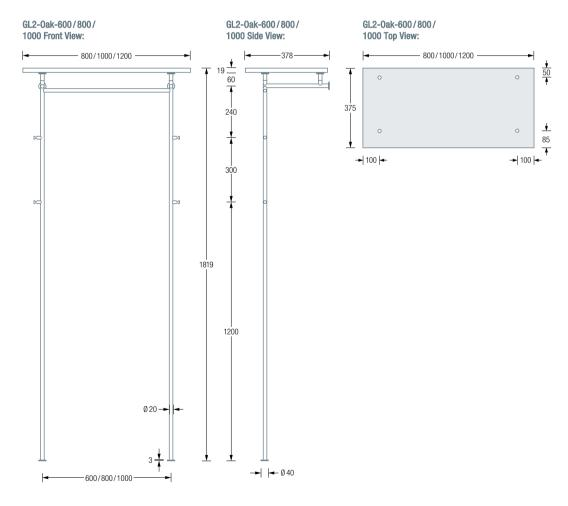


# HALLWAY COAT RAIL GL2-Oak WITH OAK SHELF

Hallway coat racks for wall and floor mounting with hat rosettes and Hilti fastening material\*. Two wardrobe elements, each with two side coat hooks, connected by a clothes rail. With 19 mm solid natural oak shelf, oiled twice. Including connection elements and four screws for flat screw connection. Solid stainless steel, hand-ground to a silky matt finish.

## **AVAILABLE PRODUCTS:**

GL2-0ak-600 GL2-0ak-800 GL2-0ak-1000 Total width 80 cm.
Total width 100 cm.
Total width 120 cm.



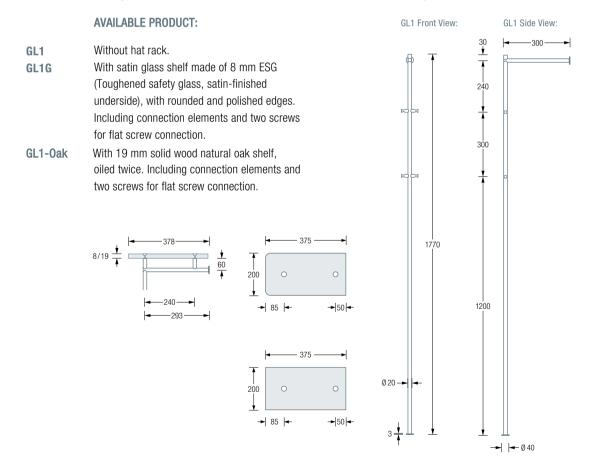




Glass shelf in clear glass on request.

## HALLWAY COAT RAIL GL1

L-shaped hallway coat rail for wall and floor mounting with hat rosettes and Hilti fastening material\*. An L-element leading to the wall with a clothes rail and four side clothes hooks. Solid stainless steel, hand-ground to a silky matt finish. Also available with a hat shelf made of glass or wood.

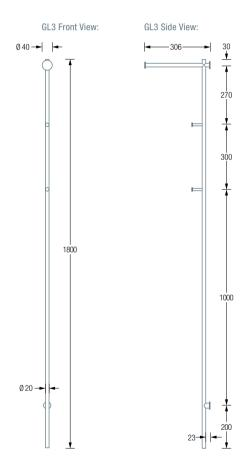




## HALLWAY COAT RAIL GL3

## **AVAILABLE PRODUCT:**

GL3 L-shaped hallway coat rack for solid wall mounting with hat rosettes and Hilti fastening material\*. L-element with protruding clothes rail for clothes hangers and two rod-shaped clothes hooks. Solid stainless steel, hand-ground to a silky matt finish.



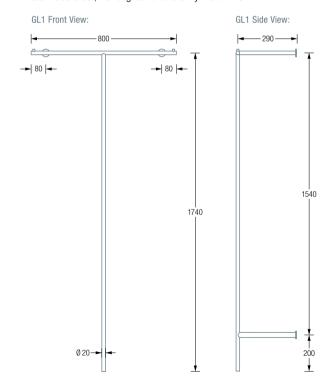




## **HALLWAY COAT RAIL GT1**

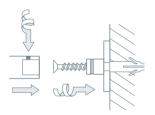
## **AVAILABLE PRODUCT:**

GT1 T-shaped hallway coat rack for wall mounting. With transverse clothes rail, ends with hook pins. With solid wall mounting. Solid stainless steel, hand-ground to a silky matt finish.



Including mounting material for wall fixing.

Installation with hat rosette:





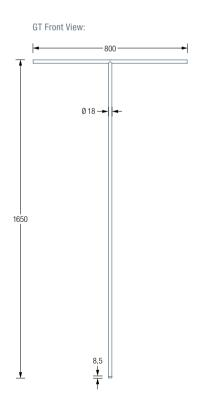


# HALLWAY COAT RAIL GT CORNER LEANING RAIL

## **AVAILABLE PRODUCT:**

GT

T-shaped leaning wardrobe. Solid stainless steel, hand-ground to a silky matt finish. Portable wardrobe for corners of rooms. Installation without drilling.



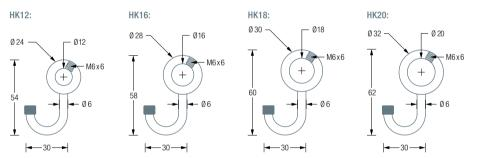


## **CLOTHES HOOKS**

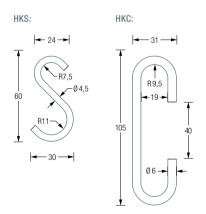
Clothes hooks for threading and securing to clothes rails. Includes black protective cap\*. Solid stainless steel, ring element hand-ground.

## **AVAILABLE PRODUCT:**

HK12 For Stainless steel rods Ø12 mm.
 HK16 For Stainless steel rods Ø16 mm.
 HK18 For Stainless steel rods Ø18 mm.
 HK20 For Stainless steel rods Ø20 mm.



**HKS** S-hook for stainless steel rods up to  $\emptyset$  20 mm. **HKC** C-hook for stainless steel rods up to  $\emptyset$  18 mm.





## **COAT HANGERS**

Clothes hanger with concealed 360° rotation mechanism and elegant connection detail without visible screw connection. Stainless steel, solid material Ø 10 mm, brushed silky matt.

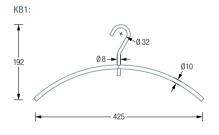
## **AVAILABLE PRODUCT:**

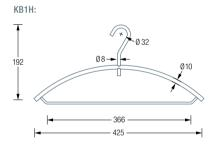
KB1 Coat hanger.

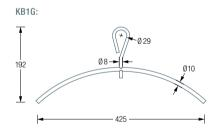
**KB1H** Coat hanger with trouser bar.

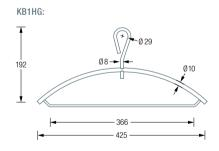
**KB1G** Coat hanger for public areas with closed eye (theft protection).

**KB1HG** Coat hanger with trouser bar for public areas with closed eye (theft protection).








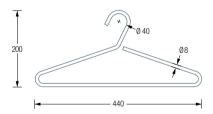






## **COAT HANGER**

KB2 Coat and trouser hangers made from one piece.
Stainless steel, solid material Ø 8 mm, brushed silky matt.





CLOAKROOM SOLUTIONS LTD info@cloakroomsolutions.co.uk 020 3011 1014 cloakroomsolutions.co.uk